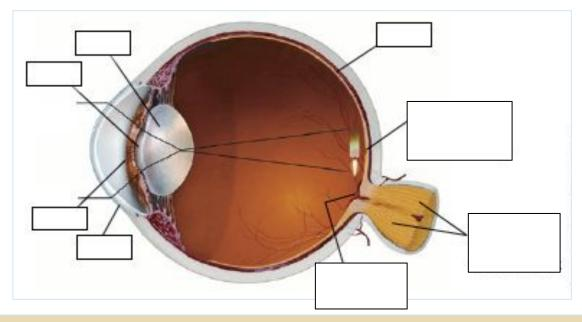
Can you name the structures of the eye?

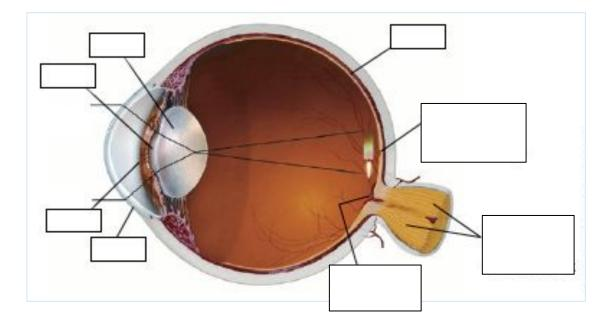
TRY IT



Try to name the structures of the eye you have learned in the order which light passes through them.

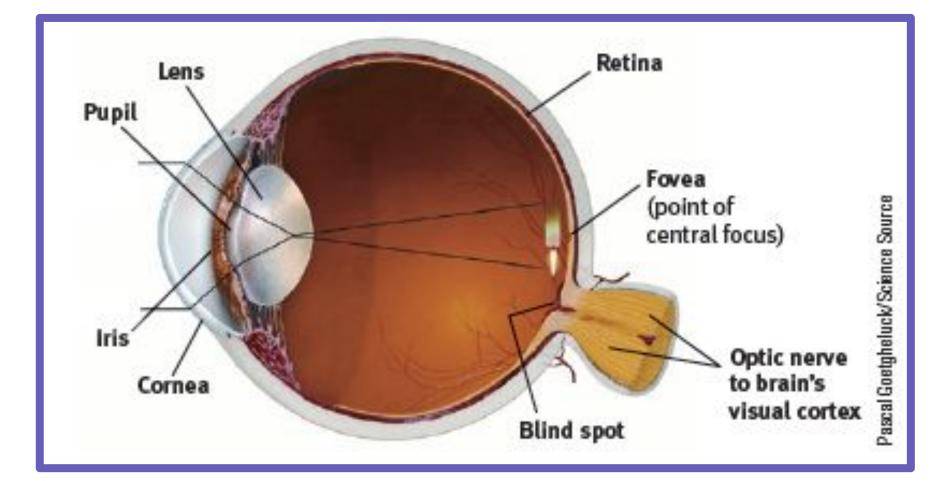
Can you name the structures of the eye?

TRY IT



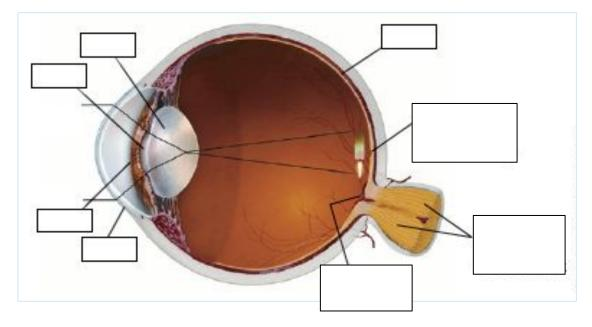
Go to GC or use the worksheet provided to complete the diagram of the eye structures...

Answers: Structures of the eye



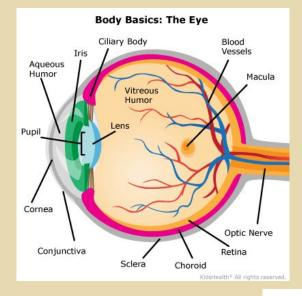
Use your ping pong ball to draw each part of the eye...be CREATIVE!

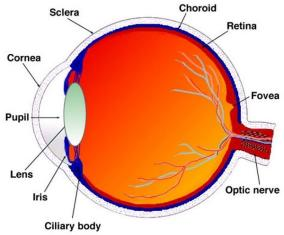
TRY IT



ACTIVITY: Create an Eyeball using a ping pong ball!

Draw the: 1. lens 2. retina 3. optic nerve 4. fovea 5. "X" for blind spot 6. blood vessels





ACTIVITY: Complete eyeball...

Once you are done with your eyeball... 1. Check to make sure you have the 6 required items 2. Bring your eyeball to teacher and verbally describe how light enters eye, reflects and how info in transferred to brain using the parts on your ping pong ball.

ACTIVITY: Complete eyeball...

